CLADDING SIDING SOFFIT

To meet the diverse realities of current architecture, we have dedicated ourselves to expanding our collection of exterior facade panels at Parklex Prodema. The new textured panels with color embody a relief with the unique organic variations of wood while offering a meticulously curated palette. From the deep red reminiscent of traditional Nordic huts to the sleek monochrome elegance of modern facades, and the vibrant, captivating tones synonymous with contemporary architecture, the selected colors aim to open a new realm of design possibilities.

For projects where the authentic allure of natural wood is of utmost importance, we offer a selection of varieties such as Oak, Eucalyptus, or Bamboo, species with an enhanced presence of high-contrast wood grains and knots. Suitable for installation as a soffit in covered, horizontal features, they are excellent for applications that maintain the sophisticated elegance of raw wood.

Our assortment of exterior panels is not complete without our signature natural wood panels. Engineered with species from sustainably managed forests, they seamlessly combine the timeless feel of wood with the hallmark characteristics of Parklex Prodema products: weather resistance, no maintenance, fire safety, and versatility of use. The natural Okume, Birch and Ayous veneers are treated with pigmented overlays to achieve a wide range of hues with warm or reddish undertones, lighter and darker shades and several deep, classic brown looks. Explore our updated selection of exterior panels for a comprehensive variety in which high-end aesthetics meet technical excellence.














14 PARISIAN GALLERY ArtefactoryLab







8 MULTI-FAMILY HOUSING Indievisual AG









CULTURAL CENTRE Indievisual AG 27







30 PREFAB HOUSE CHANGEOVER Test

Our textured panels feature a relief on their surface manufactured with natural wood, resulting in organic variations that allow the creation of unique textures without repeated patterns. The wide range of tones provides increased possibilities for design, all while maintaining our usual technical characteristics: weather resistance, no maintenance, fire safety, and versatility of use. As such, the entire product line is ideal for use in exterior facades.





Our panels with coatings of Oak, Eucalyptus, Ayous and Bamboo varieties allow for the ultimate expression of natural wood. These species feature a high presence of wood grains and knots, whose depth creates a stark visual contrast with the background color. This range of panels, designed for installation as a soffit in covered, horizontal features, is ideal for projects where the genuine charm of natural wood is a top priority.





Honey Eucalyptus









Grey American Oak



Artisan Oak



Coffee Bamboo

Our most renowned panels offer the elegance of natural wood while embodying the technical characteristics suitable for exterior applications, such as high resistance to climate elements and no maintenance. Engineered with Okume, Birch and Ayous veneers from sustainably managed forests, the added pigmented overlays allow to bring out different nuances of these tropical woods, creating a range with different saturations and levels of warmth. There are five more finishes available on our website: Cocoa, Boreal, Rubi, Chestnut and Coffee.




A fiberglass-reinforced core constitutes the hallmark of our fireproof panels, a cutting-edge, non-combustible product that exceeds the strict fire regulations of high-rise buildings while maintaining all of the benefits of our exterior panels. We offer a selection of finishes, including a curated palette of five colors that feature a surface texture with unique, organic variations. For projects that call for the appearance of natural wood, our Rustik finish offers the possibility of generating a facade with high fire performance while providing the natural warmth of the timber. For guidance or clarification concerning the fire regulations for your project, visit our webpage or contact us.







40 Grclad-W, Grclad-B


As the merger of two leading international brands with a shared vision of growth and innovation, our main pride through our journey at Parklex Prodema has been to contribute to outstanding architectural projects. Our products have gained the trust of renowned architects worldwide, including 7 Pritzker Prize winners, thanks to their ability to seamlessly blend the natural elegance of wood with the cutting-edge technology of engineered panels. From cladding made to withstand the harshest of weather conditions to soffits that allow horizontal features to extend seamlessly from the inside to the outside, Parklex Prodema panels have empowered architects to create striking exterior facades where wood takes center stage. We hope to keep offering high-end solutions that cater to the evolving needs of architectural initiatives, addressing the realities of the present and beyond.






























ODILLER SCOFIDIO+RENFRO The Tianjin Juilliard School Naturclad-W, Natursoffit-W Rustik





































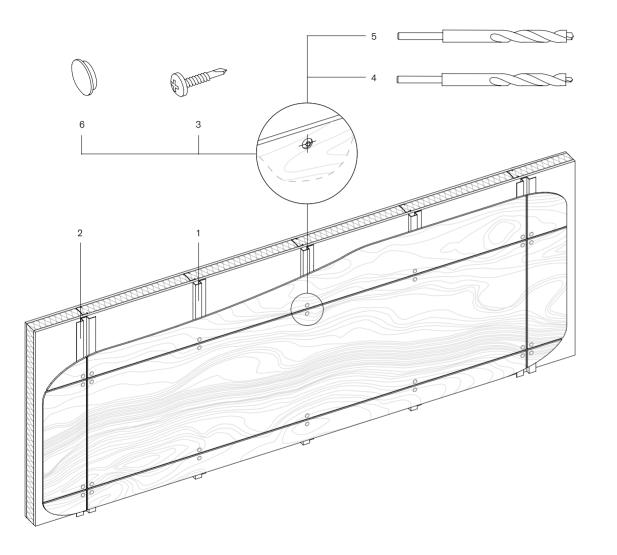


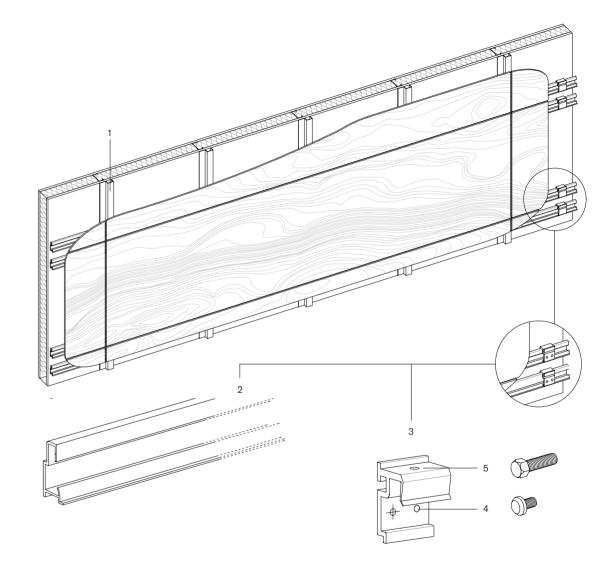
Our aim at Parklex Prodema is to offer comprehensive solutions that adapt to each architectural project while facilitating a smooth and efficient process. With our cladding and soffit panels, we provide custom-cutting and custom-machining services, enabling precise alignment with the unique requirements of each design, including specific measurements and acoustic considerations. As the flexibility of the wood fibers allows our panels to be adapted to certain radii of curvature, we also provide tailored installation for curved surfaces. We supply all necessary accessories for the implementation of our products, ensuring that our clients can rely on us for a completely hassle-free experience.

88



To fit each project's needs, we offer a tailored installation of our cladding panels. The standard board of 96"×48"/2440×1220mm can be custom-cut according to the facade sectioning defined by the design - we can also provide 106"×48"/2700×1220mm panels upon request. Panel thicknesses range from 8 to 22mm in 2mm increments, being 8 and 10mm the most used. Panels with a thickness of 6mm are available for special applications. The substructure shown in the images is an example of a substructure valid for ventilated facades.





CONCEALED FASTENING WITH CAPS

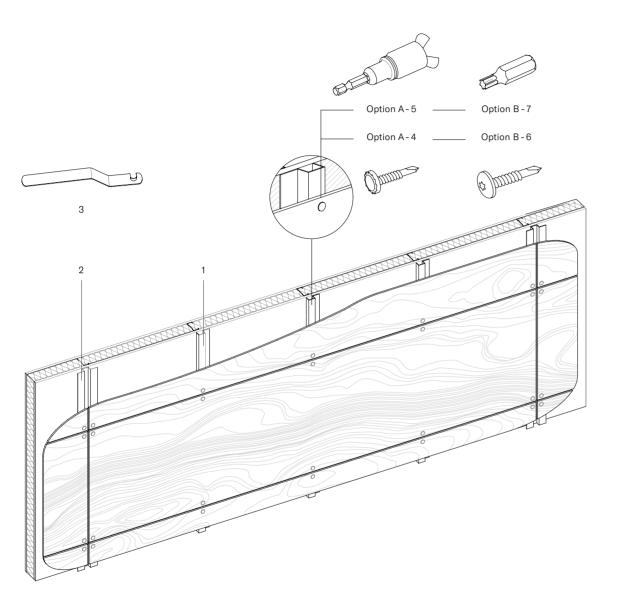
JAYS AND HATS 96"×48"/2440×1220mm Panel thickness ≥ 10 mm

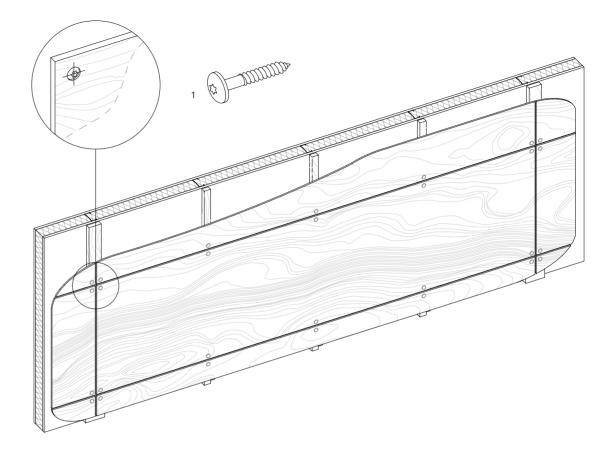
- 1 J Profile: 10'/3m Aluminum
- Hat Profile: 10'/3m Aluminium
- Cap 14.25mm Diameter
- DIN7504 Mill Screw Metal Substructure
- 5 Fix Point Drilling Bit Cap System 14.5 mm
- 6 Floating Point Drilling Bit Cap System 14.5 mm

CONCEALED FASTENING WITH HANGING HOOKS 10MM

JAYS AND HATS 96"×48"/2440×1220 mm Panel thickness ≥ 10 mm

- J Profile: 10'/3m Aluminum
- 2 Exterior Hanging Profile 10'/3m Guide Rail 3 Exterior Bracket/Panel Fixing Clip/Hanging Hook (150/box) 4 Bracket to Panel Clamping Screw 11.5 mm 5 Leveling Screws DIN 933 M8×25 A2





EXPOSED INSTALLATION SYSTEM

JAYS AND HATS

96"×48"/2440×1220mm

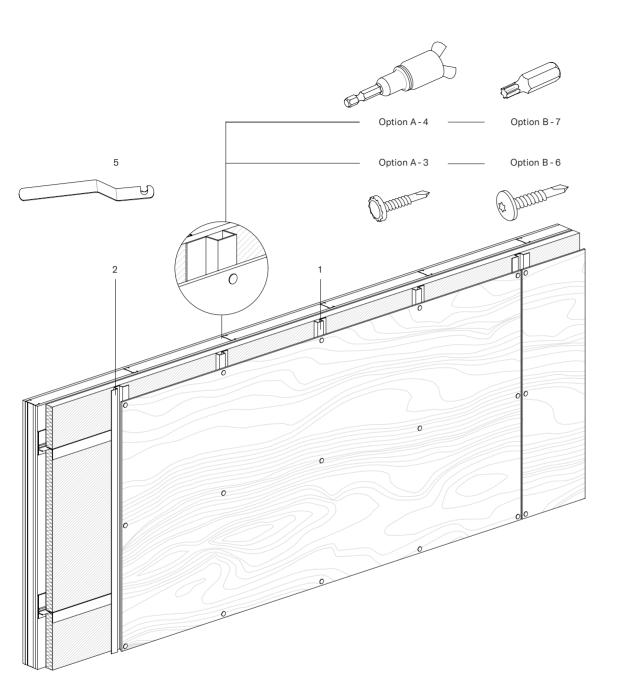
Panel thickness ≥ 8 mm

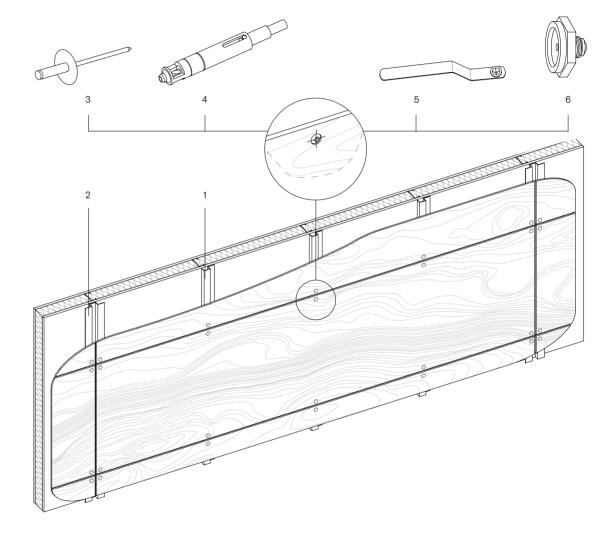
- 1 J Profile: 10'/3m Aluminum
- 2 Hat Profile: 10'/3m Aluminium

- 3 Centering Device for SX3 Screws
 OPTION A
 4 SX3 15 L12 5 Irius Screws for Metal Painted
- 5 E 420 Screwing Device for Irius Screws

OPTION B

- 6 SX3 15 D12 5 TORX Screws for Metal Painted





EXPOSED INSTALLATION SYSTEM

- 1 J Profile: 10'/3m Aluminum
- 2 Hat Profile: 10'/3m Aluminium
- 5 Centering Device for SX3 Screws

OPTION A

- 3 SX3 15 L12 5 Irius Screws for Metal Painted
- 4 E 420 Screwing Device for Irius Screws

OPTION B

- 6 SX3 15 D12 5 TORX Screws for Metal Painted
- 7 11/32" Titanium Coated Twist Drill Bit

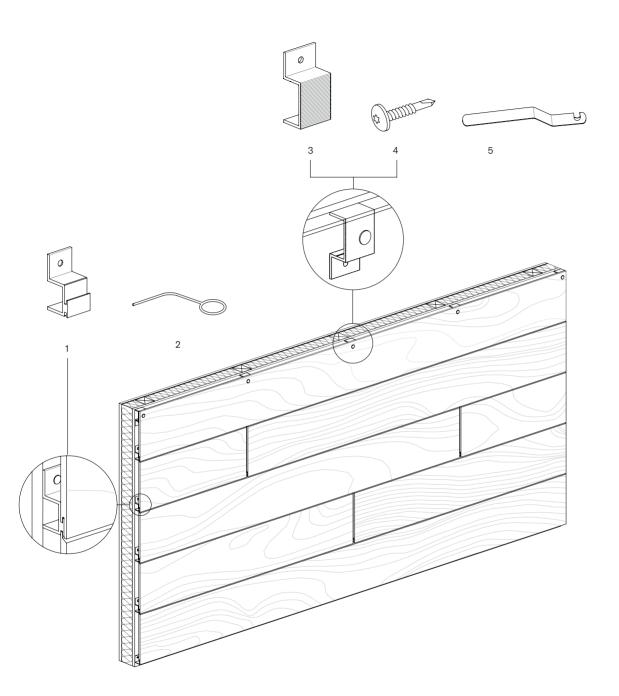
EXPOSED INSTALLATION SYSTEM WITH RIVETS

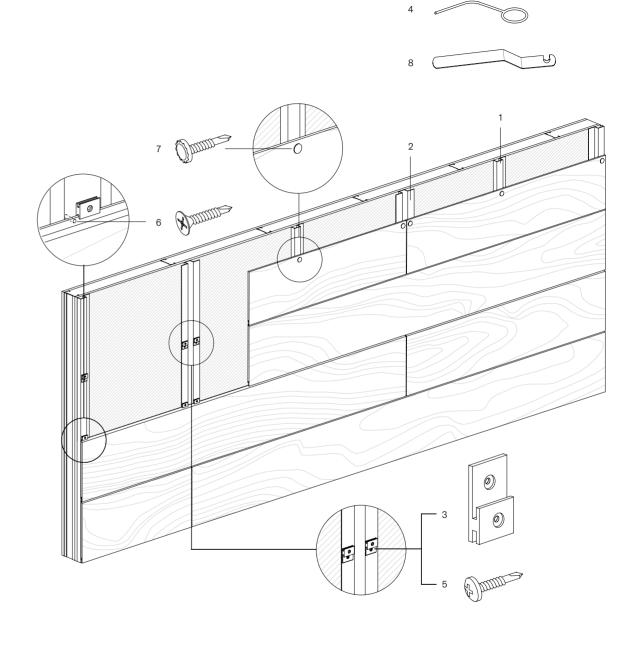
JAYS AND HATS 96"×48"/2440×1220 mm Panel thickness ≥ 8 mm

- 1 J Profile: 10'/3m Aluminum
- Hat Profile: 10'/3m Aluminium
- 3 AP16 L18 Rivet Laquered
- Centering Device with Drill Included for AP Rivets
- 5 Centering Device manual for AP Rivets
- 6 Nozzle for Rivet AP Floating Point



Our siding slats feature three predetermined dimensions to adapt to several design widths. We offer installation systems for horizontal and vertical solutions as well as the possibility of applications with overlap. The standard slat thickness available for siding is 8mm. The substructure shown in the images is an example of a substructure valid for ventilated facades.





HORIZONTAL ONESIDING

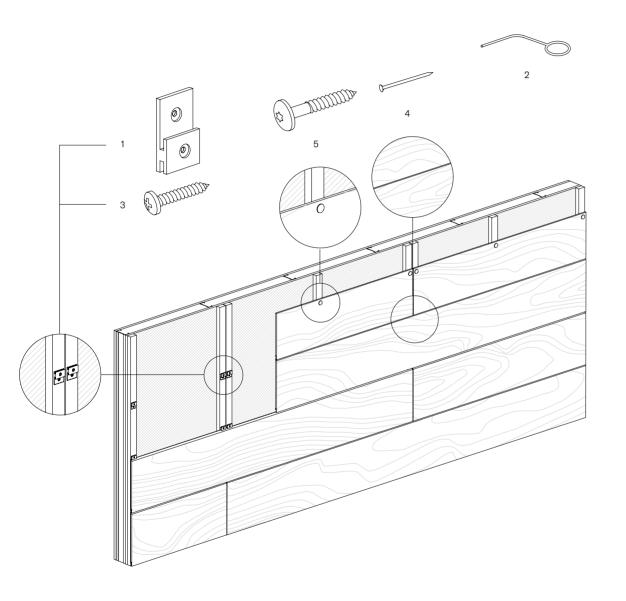
5,35"×96"/137×2440 mm 7,40"×96"/188×2440 mm 11,42"×96"/290×2440mm Panel thickness 8mm

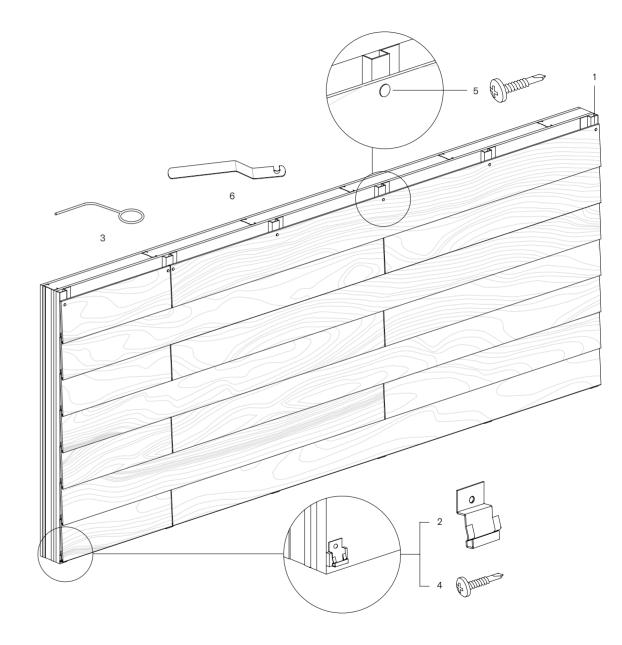
- 1 Onesiding clip
- Gap Gauge Tool
- 3 1"/25 mm Jay Shim
- 4 SX3 15 D12 5 TORX Screws for Metal Painted
- 5 Centering Device for SX3 Screws

HORIZONTAL SIDING

JAYS AND HATS 5,35"×96"/137×2440 mm 7,40"×96"/188×2440 mm 11,42"×96"/290×2440 mm Panel thickness 8mm

- J Profile: 10'/3m Aluminum
- Hat Profile: 10'/3m Aluminum Fixing Clip
- 3
- Gap Gauge Tool
- Metal Screw for Fixing Clip DIN 7504
- Fixed Point Screw (metal) BCPA2 4,2×23 mm
- SX3 15 D12 5 TORX Screws for Metal Painted
- 8 Centering Device for SX3 Screws





HORIZONTAL SIDING

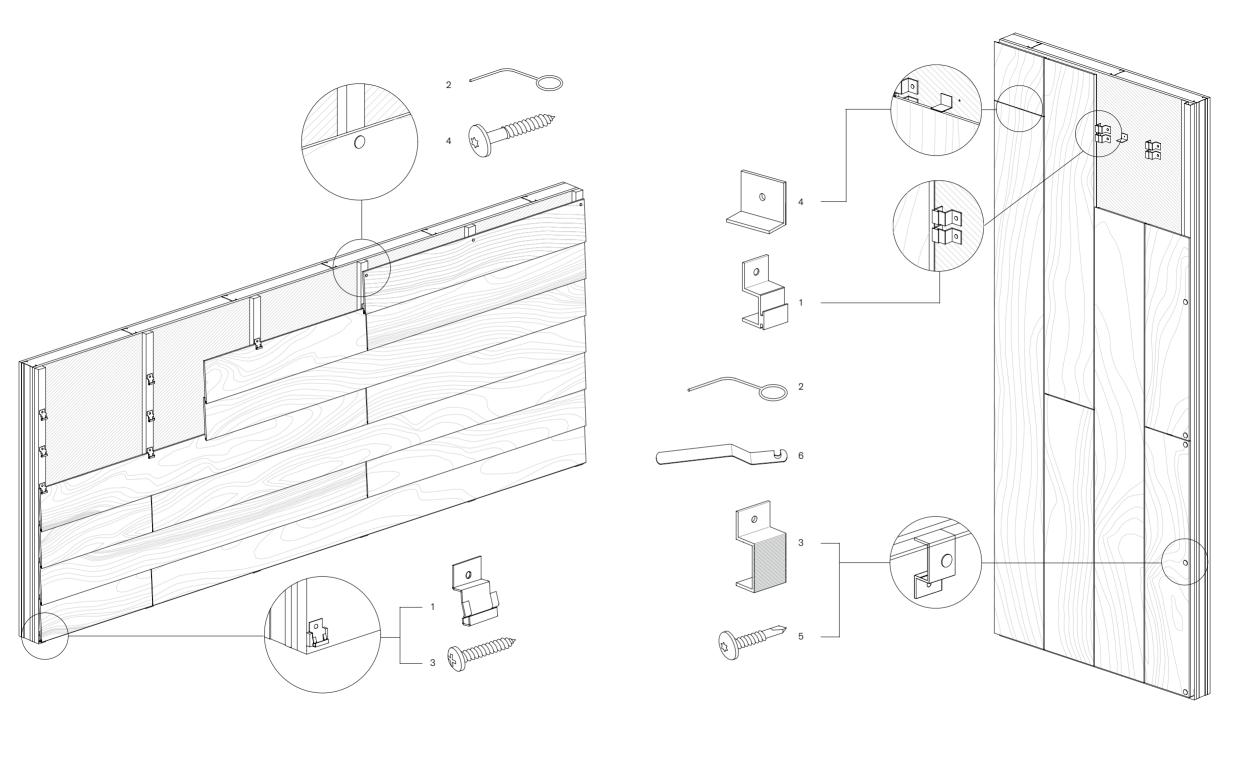
WOOD SUBFRAME 5,35"×96"/137×2440 mm 7,40"×96"/188×2440 mm 11,42"×96"/290×2440mm Panel thickness 8mm

- 1 Fixing Clip
- 2 Gap Gauge Tool
- 3 Wood Screw for Fixing Clip DIN 75054 Fixed Point Nail (Wood) d:2mm/L:20mm
- 5 TW-S D12-4 Screw for Wood-Painted

LAP SIDING

JAYS AND HATS 7,80"×96"/198×2440 mm 11,81"×96"/300×2440 mm Panel thickness 8mm

- J Profile: 10'/3m Aluminum
- Anchoring Piece
- Gap Gauge Tool
- Metal Screw for Anchoring Piece DIN 7504 SX3 15 D12 5 TORX Screws for Metal Painted
- 6 Centering Device for SX3 Screws



LAP SIDING

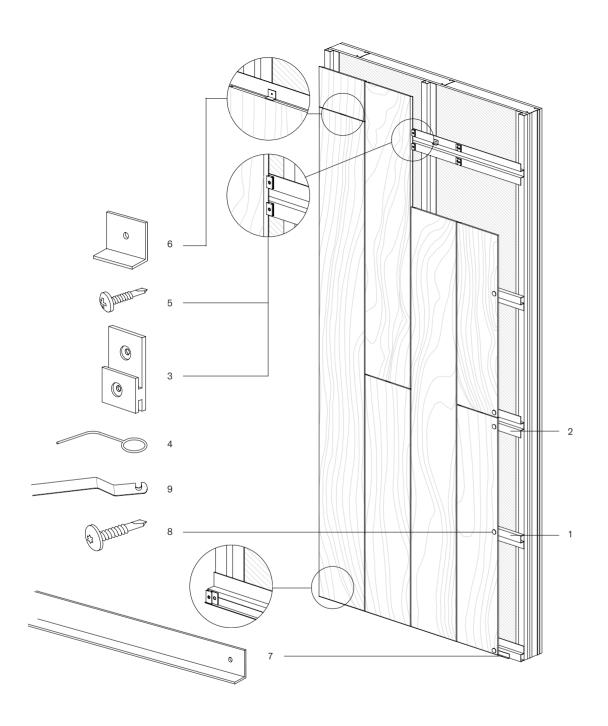
WOOD SUBFRAME 7,80"×96"/198×2440 mm 11,81"×96"/300×2440 mm Panel thickness 8mm

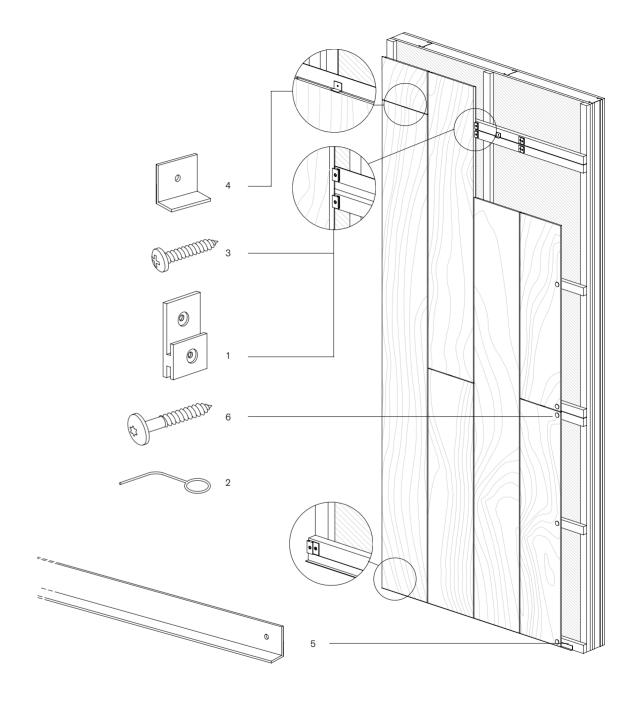
- 1 Anchoring Piece
- 2 Gap Gauge Tool
- 3 Wood Screw for Fixing Clip DIN 7505
- 4 TW-S D12-4 Screws for Wood Painted

VERTICAL ONESIDING

5,35"×96"/137×2440 mm 7,40"×96"/188×2440 mm 11,42"×96"/290×2440mm Panel thickness 8mm

- Onesiding Clip
- Gauge Tool
- 3 1"/25mm Jay Shim
- 4 L 30×30 Black Stopper piece Vertical Applications 5 SX3 15 D12 5 TORX Screws for Metal Painted
- 6 Centering Device for SX3 Screws





VERTICAL SIDING


JAYS AND HATS 5,35"×96"/137×2440 mm 7,40"×96"/188×2440 mm 11,42"×96"/290×2440 mm Panel thickness 8 mm

- 1 J Profile: 10'/3m Aluminum
- 2 Hat Profile: 10'/3m Aluminum
- 3 Fixing Clip
- 4 Gap Gauge Tool
- 5 Metal Screw for Fixing Clip DIN 7504
- 6 L 20×10 Black Stopper-Vertical Applications
- 7 L Profile Stopper 3.25 m Vertical Applications
- 8 SX3 15 D12 5 TORX Screws for Metal - Painted
- 9 Centering Device for SX3 Screws

VERTICAL SIDING

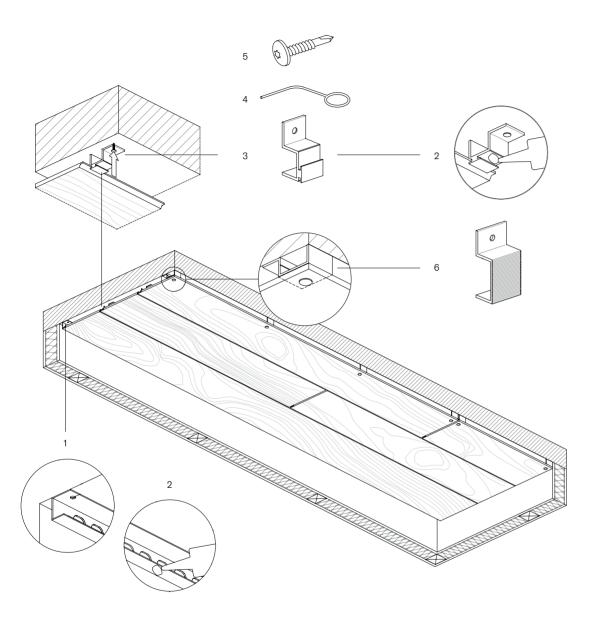
WOOD SUBFRAME 5,35"×96"/137×2440 mm 7,40"×96"/188×2440 mm 11,42"×96"/290×2440 mm Panel thickness 8 mm

- 1 Fixing Clip
- 2 Gap Gauge Tool
- Wood Screw for Fixing Clip DIN 7505
- 4 L 20×10 Black Stopper Vertical Applications
- L Profile Stopper 3.25m Vertical Applications
- 6 TW-S D12-4 Screws for Wood Painted



96"×48" 2440×1220 mm

We provide tailored installations of our soffit panels for covered horizontal features. The standard board of 96"×48"/2440×1220 mm can be custom-cut according to the facade pattern defined by the design. Panel thicknesses available for soffit are 8 and 10 mm. The substructure shown in the images is an example of a substructure valid for ventilated facades.



SOFFIT INSTALLATION

5,35"×96"/137×2440 mm 7,40"×96"/188×2440 mm 11,42"×96"/290×2440mm Panel thickness 8mm

- 1 Starter rail
- 2 Adhesive
- 3 Onesiding clip
- 4 Gauge tool 5 SX3 15 D12 5 TORX Screws
- 6 1"/25mm Jay Shim

Editing and Production Parklex Prodema

Creative Direction Jaume Ramírez Studio

Graphic Design Julia Merino

Text Nerea de Lezana

Printed in Barcelona by Agpograf